

## **Policy Brief**

**July 2017** 



# LGBTQ Student Experiences in the Iowa City Community School District

**Dr. Sarah K. Bruch**Director of Social and Education Policy
Public Policy Center
Assistant Professor of Sociology

Austin James Dyami Adams
Political Science (BS)
Ethics and Public Policy (BA)
Economics (BA)
Philosophy Minor

Sean M. Finn Ethics and Public Policy (BA) Economics (BS)

Tessa Heeren Research Coordinator Public Policy Center



## **Contents**

<b>Author Bios</b>
<b>Terminology</b>
<b>Overview</b>
Background and Purpose5
Importance of LGBTQ Student Experiences in School 6
LGBTQ Students in the ICCSD
A Profile of LGBTQ Students in the ICCSD
Additional Resources
Relationships with Teachers and Counselors
Inclusive Climates and Classrooms
Feelings of Safety
Validation and Victimization
Intervention Strategies
Recommendations
References 21

## **Author Bios**

## Sarah K. Bruch, PhD, MPA

Sarah K. Bruch is the Director of the Social and Education Policy Research Program at the Public Policy Center, and an Assistant Professor in the Department of Sociology at the University of Iowa. She received a Ph.D. in Sociology from the University of Wisconsin, Madison, and a Master of Public Administration from the Evans School of Public Affairs at the University of Washington. Her research focuses on social inequality broadly, focusing on educational, racial and citizenship inequalities in particular. She is the principal investigator leading a research-practice partnership with the Iowa City Community School District. Using a research-practice model, this partnership leverages social science and education policy research and practitioner knowledge to more effectively address persistent problems of policy and practice and improve students' educational opportunities and outcomes.

#### **Austin Adams**

Austin Adams is a fourth-year undergraduate student at the University of Iowa. He is currently pursuing degrees in Political Science (BS), Ethics and Public Policy (BA), and Economics (BA), as well as a minor in Philosophy. Austin is an intern with the Public Policy Center for the summer and fall of 2017. During his time as an undergraduate, he has pursued his interests in policymaking and public service through both his studies and his out-of-class work. He has conducted research on racial disparities in the State of Iowa's County Jail System, worked on a team of researchers to study effective political communication on Twitter, and studied Policy Diffusion Theory in the context of the legalization of medical and recreational marijuana. He served for two years as the President of the Hawkeye Optimist Chapter, a service-based organization which serves the disadvantaged youth of Iowa City. He has also held positions on the executive board of Delta Lambda Phi and the University of Iowa Service Council.

#### Sean Finn

Sean Finn is a fourth-year undergraduate student at the University of Iowa pursuing degrees in Economics (BS) and Ethics and Public Policy (BA). Sean is an intern with the Public Policy Center during summer 2017, and is driven by his passions for policy and its relationship with social justice and equity, especially for marginalized communities. He is particularly interested in the intersection of trans and non-binary identity and other oppressed identity groups.

#### Tessa Heeren, MSW

Tessa Heeren is a Research Coordinator at the University of Iowa Public Policy Center. Tessa began working in the research-practice partnership as a Master of Social Work student at the University of Iowa in 2015 and brings experience in community engagement and service provision to the research team. Tessa's involvement in the project stemmed from a desire to inform education policies through community-based research. Along with her work in the Public Policy Center's Social and Education Policy Program, Tessa has an appointment in the Health Policy Research Program, where she contributes to the evaluation of state health policies and programs.

## **Overview**

The analysis of the 2017 Iowa City Community School District (ICCSD) Student Experiences of School Climate Report and survey data revealed a consistent pattern of disparities in student experiences for non-binary gender and LGB students. Given the systematic nature and severity of these disparities, the District plans to build on its current programming and begin new initiatives to address these disparities. To inform the decision-making of the District, this policy brief provides answers to the following questions:

- 1. Why is it important to understand the experiences of LGBTQ students?
- 2. How do LGBTQ students experience school climate in the ICCSD?
- 3. What are the strategies for intervening that have been shown in the education research literature to effectively improve school experiences for LGBTQ students?
- 4. What are the evidence-based recommendations that can inform the ICCSD decision-making process in addressing disparities in school experiences for LGBTQ students?

This policy brief will serve as the background for a multi-stakeholder task force which will provide feedback and prioritize the recommendations regarding how to support positive experiences and outcomes for LGBTQ students.

## **Terminology**

Due to varying preferences in terms related to LGBTQ identities, this policy brief utilizes broad terms to encompass all students in the LGBTQ community. The listed terms are defined as they are used in the following text.

**LGBTQ** - Lesbian, Gay, Bisexual, Transgender, and Queer/Questioning

Lesbian: a homosexual woman

Gay: a homosexual man

**Transgender (trans)**: describes someone who does not identify solely with the sex they were assigned at birth

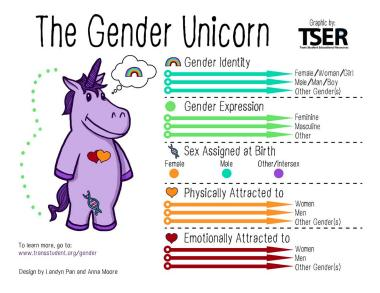
**Queer**: a broad term to encompass all members of the LGBTQ community; also a sexual identity meaning the individual is not heterosexual/straight

**Questioning**: describes an individual who is unsure of or exploring their sexual orientation or gender identity

Non-binary (gender) - describes someone who does not identify with the binary identities of man/boy or woman/girl; also an umbrella term for many non-binary gender identities

**Homophobia** - a prejudice or negative opinion towards LGBQ people due to their sexual orientation

**Transphobia** - a prejudice or negative opinion towards transgender people due to their gender identity



This image is intended to visualize the differences between gender identity, gender expression, birth sex, and physical/emotional attractions

## **Background and Purpose**

In February 2017, a survey was administered to all 5<sup>th</sup> through 12<sup>th</sup> grade students in the Iowa City Community School District (ICCSD). The 2017 survey was the second iteration of the student experiences of school climate survey first administered in 2016. The student experiences of school climate survey provides the District with detailed information regarding students' own perceptions and experiences of the District's schools. The survey includes items related to teacher and mentor relationships, inclusive school climates and classrooms, safety, and the disciplinary environment.

The student experiences of school climate survey provides in-depth information to better understand factors that contribute to disparate achievement and discipline outcomes.

The student experiences of school climate survey is a key needs assessment component of a larger research practice collaboration between the University of Iowa's Public Policy Center (PPC) and the Iowa City Community School District. This long-term collaborative partnership works to improve the equitability of school experiences and outcomes for students in the District through research-based solutions. The Comprehensive Equity Plan, along with the ICCSD Board of Education's Strategic Plan, guide the direction and priorities of the partnership. The partnership leverages both the expertise of social science and education policy research at the University of Iowa's Public Policy Center, and the practitioner knowledge and expertise found in the District and its schools, to more effectively address persistent inequities in the District.

The student experiences of school climate survey provides in-depth information to better understand factors that contribute to disparate achievement and discipline outcomes.

The 2016 student survey analysis provided a wide-ranging baseline assessment of student experiences and highlighted a consistent pattern of disparate experiences for students of color and of lower socioeconomic status.<sup>2</sup> These findings led to the identification of three focus areas: teacher and mentor relationships, inclusive community, and disciplinary environment. In order to inform District decisions about how to address each of these focus areas, the PPC research staff authored focus area policy briefs synthesizing the current state of research knowledge and identifying strategies with evidence of effectiveness in improving these student experiences and/or reducing inequities in these areas.<sup>3,4,5</sup> The recommendations in these policy briefs then served as the background for a multi-stakeholder task force. The multi-stakeholder task force provided feedback and prioritized the recommendations, drawing upon both their own relationship and experience with the District and its schools, and on the survey data and research literature summarized in the policy briefs.

The broad aim of the Equity Implemented Research Partnership is to improve the equitability of school experiences for students in the ICCSD through evidence-based solutions.

The feedback and recommendations of the multi-stakeholder task force were summarized in a report presented to the Board of Education in January 2017.<sup>6</sup> In line with the recommendations of the policy briefs and multi-stakeholder task force, the District implemented two interventions designed to address student disparities in selected schools in 2016-17: adopting a school-wide restorative justice approach to school discipline, building school community, and fostering student-teacher relationships (in 3 schools); and an implicit bias training for teachers and administrators (in 8 schools). After this first year of implementation, both initiatives were evaluated by PPC research staff for evidence of effectiveness.

The broad aim of the Equity Implemented Research Partnership is to improve the equitability of school experiences for students in the ICCSD through evidencebased solutions.

## **Importance of LGBTQ Student Experiences in School**

What does inclusion mean for LGBTQ students?

The Centers for Disease Control and Prevention defines school connectedness as "the belief by students that adults and peers in the school care about their learning as well as about them as individuals." Research continues to show associations between students' perceptions of connectedness and their academic motivations, 8 achievements, 9 and mental health. 10

LGBTQ student marginalization can stem from language and actions that assume only male and female gender identities, center heterosexual experiences, or assume that all students identify in the same way. For example, dividing a classroom into "boys and girls" ignores the identity of non-binary students. Leading a sexual education discussion that only addresses safe sex practices for heterosexual, non-transgender students is exclusive and neglects the specific safety and health needs of LGBTQ students.

LGBTQ students also find themselves being excluded through a lack of representation in general

education. According to the Gay, Lesbian, and Straight Education Network's (GLSEN) 2015 National Climate Survey, 63% of LGBTQ students have heard nothing about LGBTQ figures in their classes, while 15% have heard negative remarks about LGBTQ figures in their classes. GLSEN also reported that 58% of all LGBTQ students could not find a single book related to LGBTQ topics in their school library. For many LGBTQ students, inclusion is an affirmation of their identity and place in society. The inclusion of LGBTQ students is interconnected with victimization, feelings of safety, and support within school.



The inclusion of LGBTQ students is interconnected with victimization, feelings of safety, and support within school.

What are the disparities in victimization and safety for LGBTQ students?

While physical and emotional safety should be a foundational guarantee in school, equity

in safety is a persistent issue for LGBTQ students. In the 2015 National School Climate Survey conducted by GLSEN, 60% of LGBTQ students reported feeling unsafe in school due to their sexual orientation or gender identity, and most of them also reported avoiding bathrooms, locker rooms, and school functions due to feelings of being unsafe. The survey also shows that 90% of LGBTQ students reported being harassed at school; 25% of them were physically harassed, and about 17% were physically assaulted. Another national survey from 2015 showed 10% of LGBTQ students in the country have been threatened or injured with a weapon on school property.

While studies are mixed about the link between safety and academic achievement, it is clear that feelings of safety are strongly connected to feelings of anxiety, loneliness, depression, and other psychological problems, which are connected to participation in school.<sup>13</sup> Although bullying is a general issue in most schools, homophobic and anti-LGBTQ sentiments are one of the most common manifestations of bullying.<sup>14</sup> These feelings of loneliness and depression are directly related to suicide rates among LGBTQ students. The suicide rate of LGB students is 4 times higher than that of their straight peers, and their attempts are 4 to 6 times more likely to result in bodily injury requiring

Although bullying is a general issue in most schools, homophobic and anti-LGBTQ sentiments are one of the most common manifestations of bullying.

professional treatment.<sup>15</sup> Further, each homophobic or anti-LGBTQ event faced by an LGBTQ student makes them 2.5 times more likely to engage in self-harming behaviors.<sup>16</sup> This evidence supports the need to focus on programs that will increase feelings of safety specifically for LGBTQ youth.

## What are the disparities in student support for LGBTQ students?



Various forms of support are critical for the success and well-being of all students, and strong and healthy student-teacher relationships are particularly consequential.<sup>17</sup> Supportive adults in school can advocate for LGBTQ inclusive policies, but results from national student surveys show LGBTQ advocates in school are uncommon. More than half of transgender students have been required by teachers or staff to use a bathroom or locker room that did not match their gender identity.18 Over a third of LGBTQ students know fewer than six staff in their schools who are supportive of LGBTQ students; many (between 3% and 5%) don't know of any.19, 20 GLSEN's national school climate survey found that more than 1 in 4 students perceived their school administration as being unsupportive of LGBTQ students.<sup>20</sup>

Researchers have found that when teachers intervene in support of LGBTQ students experiencing harassment, students feel safer and the frequency of harassment decreases.<sup>21, 22</sup> Other studies show that school interventions to reduce harassment of transgender students was associated with transgender students feeling safer and more connected to teachers and staff.<sup>23</sup> Although teachers have the ability to intervene and improve student experiences, nearly two-thirds (63.5%) of LGBTQ students who reported

being harassed or assaulted to a teacher or staff member said that the teacher did nothing about the incident or told the reporting student to ignore it.<sup>24</sup> Less than half (42.7%) told the perpetrator to stop and even fewer (18.2%) disciplined the perpetrator, while almost 1 in 10 reporting students (9.5%) were disciplined themselves.<sup>24</sup>

Researchers have found that when teachers intervene in support of LGBTQ students experiencing harassment, students feel safer and the frequency of harassment decreases.

#### How do victimization, inclusion, and support affect LGBTQ student outcomes?

School climate research has consistently found that LGBTQ students who experience victimization such as bullying, harassment, and assault in school have lower GPAs, miss school more often, have lower self-esteem, experience more mental health issues, feel less connected to teachers and lower belonging to the school community, and experience higher substance use and abuse. <sup>25, 26, 27, 28, 29</sup> These experiences of victimization are particularly impactful when they are identity-based, as opposed to harassment that is not centered on identity. <sup>29</sup> Identity-based harassment is associated with more severe negative outcomes, including higher levels of both substance use and mental health problems, compared to general harassment. <sup>30</sup> In addition, LGBTQ youth are disciplined more often than non-LGBTQ students, particularly those who already face victimization in school; these students also have significantly higher rates of suspension and detainment in juvenile facilities. <sup>31, 32, 33</sup>

Efforts to include and support LGBTQ students result in positive outcomes for those students. In a study that identified transgender (trans) students, when trans youth feel supported in school (e.g. teachers use the right name, pronouns, gender identification, etc.), their mental health outcomes are comparable to their non-transgender peers. Another study focusing on sexual orientation found that positive school climate protects LGB and questioning students against depression and drug use. For all students, including those who are LGBTQ, connections to teachers and staff is essential to success. For LGBTQ students in particular, having positive relationships with school personnel

can greatly improve students' sense of safety.<sup>37</sup> These relationships, in addition to exposure to teachers who are supportive of LGBTQ youth, are essential to the well-being of these students. LGBTQ youth who report knowing supportive teachers and staff have overall more positive outcomes, including better academic performance and attendance, stronger self-esteem, and fewer instances of victimization.<sup>38</sup>

LGBTQ youth who report knowing supportive teachers and staff have overall more positive outcomes, including better academic performance and attendance, stronger self-esteem, and fewer instances of victimization.

## **LGBTQ Students in the ICCSD**

The following section describes the LGBTQ student population in the District, and provides an analysis of their experiences in the District using data from the 2017 student experiences of school climate survey. In the survey, students were asked to report the following basic demographic information about themselves: grade level, school, gender, sexual orientation, race/ethnicity, and level of parental education. Table 1 shows the gender inclusive survey response options for 5th and 6th grade students, and 7th through 12th grade students. Because there were a small number of responses in some response categories, all the responses that were not male or female were collapsed into a "non-binary" group for reporting (1.2% of the student survey sample did not provide information about their gender identification). Overall, 2 percent of students selected a Non-Binary gender identity (82 students). The total sample size was 5,148 students.

**Table 1. Survey Responses for Gender and Sexual Orientation** 

Gender Response Categories		Report Categories	Survey Sample
5 <sup>th</sup> & 6 <sup>th</sup> Grades	7 <sup>th</sup> – 12 <sup>th</sup> Grades		
Male	Male	Male	49%
Female	Female	Female	49%
Other, please specify		Non-binary	2% (82 students)
	Transgender male		
	Transgender female		
	Gender queer/ Gender-nonconforming		
	Different identity		
Do you identify	Sexual Orientation Que as gay, lesbian, bisexual,		sexual?"
Yes		LGB	8% (376 students)
No		Non-LGB	92%

Students were also asked to identify their sexual orientation. The survey item asked, "Do you identify as gay, lesbian, bisexual, pansexual, or asexual?" The response choices were yes, no, and prefer not to answer. Eight percent of students surveyed identified as Gay, Lesbian, Bisexual, Pansexual, or Asexual (376 students). Throughout this brief, all students answering affirmatively are referred to as LGB students.

Non-binary gender and sexual orientation questions were added to the 2017 student survey of school climate experiences for several reasons.

- Feedback from the 2016 climate survey, requesting more LGBTQ inclusivity.
- Developmentally appropriate: children are able to identify their gender identity as early as age 3, and romantic attraction as early as age  $8.^{39,40}$
- Alignment with the District Equity statement.
- Substantial documentation in research of disparate experiences for LGBTQ students.
- Beneficial for LGBTQ students: children who receive support and acceptance in their self-identifications have less prevalence of mental health issues.<sup>41</sup>
- Collect baseline data for potential LGBTQ specific equity programming.

For the analysis provided in this policy brief, student confidentiality is maintained by only reporting aggregate data, and suppressing any data that has fewer than 10 students.

## A Profile of LGBTQ Students in the ICCSD

The following data breaks down demographic information within the LGBTQ community.

Figure 1 shows the racial and socioeconomic status composition of the non-binary and/or LGB student population in the District. The majority of LGBTQ students in the ICCSD are white (66% of the LGB population and 50% of the Non-Binary population). Multiracial students comprise the next largest racial group of the LGBTQ student population, with 14% of LGB and 28% of Non-Binary students identifying as multiracial. The small sample size of Non-Binary students limited reporting for Black, Latino, and Asian students, but LGB students identified as Black (10%), Asian (5%), and Latino (3%).

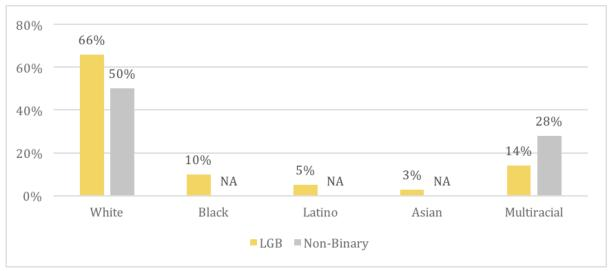


Figure 1. LGBTQ Students by Race

*Note:* categories are labeled NA if responses were n < 10

Figure 2 shows the LGBTQ student population distribution across parental education, which is used as a proxy for socioeconomic status. Slightly fewer than half (48%) of students who identify as LGB and Non-Binary reported high levels of parental education (More than college).

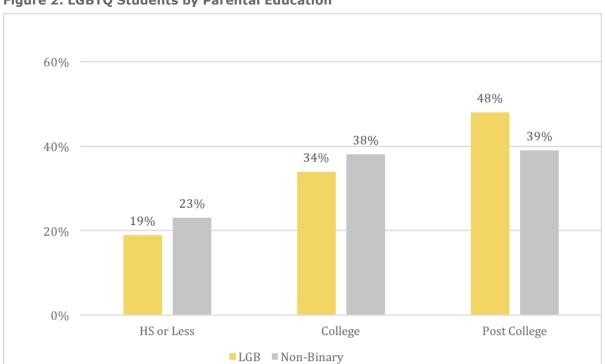


Figure 2. LGBTQ Students by Parental Education

Figure 3 shows the LGBTQ student population distributed by school types. About half of LGB and Non Binary students are in high school (49% and 48% respectively). Almost 1 in 5 (18%) LGB students in the District attend Elementary school (5<sup>th</sup> and 6<sup>th</sup> grades) and about 1 in 3 LGB and Non-Binary students in the District attend Junior High schools.

60%

49% 48%

39%

20%

18%

14%

Junior High

High School

LGB Non-Binary

Figure 3. LGBTQ Students by School Type

Figure 4 shows sexual orientation by gender. Almost three-quarters (74%) of Non-Binary students identified as LGB. One in ten female-identified students also identified as LGB, while 4% of male students identified as LGB.

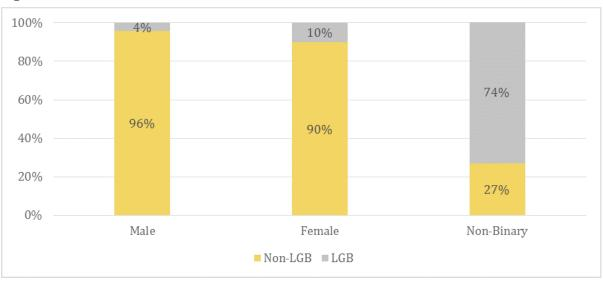


Figure 4. The Intersection of Sexual Orientation and Gender

#### **Additional Resources**

#### Full Report

Full descriptive analysis for all survey questions across all social groups is available in the main report, which can be found at <a href="http://ppc.uiowa.edu/sites/default/files/2017iccsd\_report.pdf">http://ppc.uiowa.edu/sites/default/files/2017iccsd\_report.pdf</a>

#### Interactive Graphic

Due to the large number of survey items, this report includes only selective graphs of key findings from the student experiences of school climate survey. An interactive graphic has been created to view District averages, or differences by school type, racial identity, gender identity, sexual orientation, or parental education for every survey item. A drop down menu allows you to select the survey item and average values for the item. The interactive graphic can be found on the main report page: <a href="http://ppc.uiowa.edu/publications/student-experiences-school-climate-iowa-city-community-school-district-2017">http://ppc.uiowa.edu/publications/student-experiences-school-climate-iowa-city-community-school-district-2017</a>

## Online Appendix

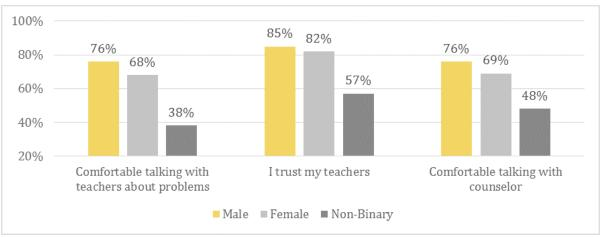
## **Relationships with Teachers and Counselors**

Students were asked a wide range of questions about their relationships with teachers, staff, counselors, and mentors. Teacher relationships were most extensively explored with questions related to equitable and respectful treatment, general and personal concern, and academic support. Students were also asked about support from school staff, counselors, and other adults in the school. Figures 5 and 6 show the responses of LGB compared to non-LGB students, as well as non-binary gender students, for a few representative survey items. The results show that LGB and non-binary students are far less comfortable talking with teachers and counselors than non-LGB students. About half of LGB students feel comfortable, 54% with counselors and 50% with teachers, while only 38% of non-binary students reported being comfortable talking about problems with their teachers.

100% 84% 74% 74% 80% 69% 54% 60% 50% 40% 20% Comfortable talking with teachers Comfortable talking with I trust my teachers about problems counselor ■ Non-LGB ■ LGB

Figure 5. Relationships with Teachers and Counselors by Sexual Orientation





Key Finding

LGBTQ students have lower trust in and comfort interacting with their teachers and counselors than non-LGBTQ students.

## **Inclusive Climates and Classrooms**

Students were asked questions about their experience of school climate and classrooms in regard to inclusion. This included questions about the way students and the school value diversity, hurtful comments students have heard from peers and teachers as well as other experiences of disrespect, students' sense of belonging at school, and the inclusiveness of class materials and discussions. Figures 7 and 8 display select representative results from these sections. While 83% of non-LGB students responded that they felt that they belong, only 62% of LGB and 48% of non-binary students felt the same way. Twenty percent fewer LGB students felt their contributions in class are valued compared to non-LGB students. Additionally, less than half of LGB and non-binary students reported that students at their school respect everyone's differences.

Figure 7. Inclusive Climates and Classrooms by Sexual Orientation

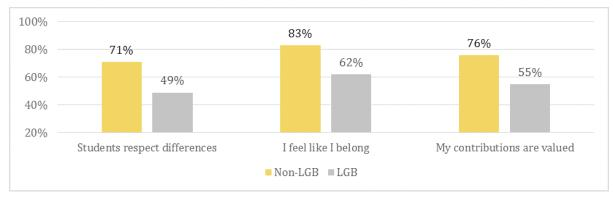
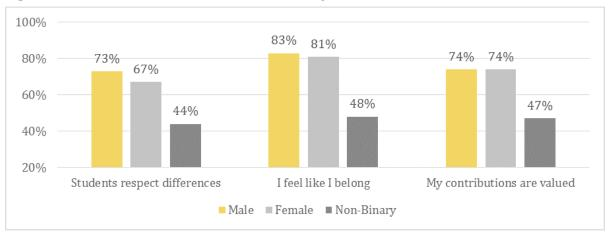


Figure 8. Inclusive Climates and Classrooms by Gender



Key Finding

LGBTQ students feel less respected and experience a lower sense of belonging in school than their non-LGBTQ peers.

## **Feelings of Safety**

The student experiences of school climate survey also asked various questions about students' perceptions of safety and the disciplinary environment of their schools. They were asked about the fairness of rules in their school and about their feelings of safety in different school locations as well as to and from school. In the results, shown in Figures 9 and 10, it is clear that LGB and non-binary students do not have strong feelings of safety within their schools. Compared to 84% of non-LGB students, only two-thirds of LGB students feel that their school is welcoming and safe. Whereas about half of non-LGB students feel safe in their hallways and bathrooms, only 1 in 5 non-binary students feels safe in those areas.

100%

80%

62%

60%

51%

40%

31%

Feel safe in hallways and bathrooms

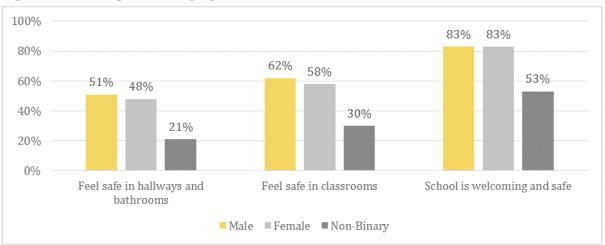
Feel safe in classrooms

School is welcoming and safe

Non-LGB ■LGB

Figure 9. Feelings of Safety by Sexual Orientation





Key Finding

LGBTQ students feel significantly less safe in and around school than non-LGBTQ students.

## **Validation and Victimization**

Students were given opportunities throughout the survey to express their experiences related to identities in school, including gender and sexual orientation. Questions asked about any hurtful comments they heard about identities, how important gender was to their personal identity, how often classroom materials represented them, and whether they had opportunities to discuss identities in class. Figure 11 shows selected responses of LGB and non-binary students about their experiences involving their personal identities in school. Under a third of LGB students reported having opportunities in class to discuss sexual orientation, and 88% reported hearing hurtful comments about sexual orientation. Among non-binary students, 28% felt that there are opportunities to talk about transgender identity in class.

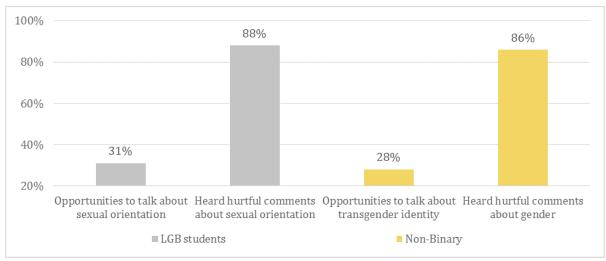


Figure 11. LGBTQ Identity Validation and Victimization

## Key Findings

- LGBTQ students do not get many opportunities to discuss topics relevant to their LGBTQ identities in class settings.
- Students with LGBTQ identities hear hurtful comments about gender and/ or sexual orientation at much higher rates than non-LGBTQ students.

## **Intervention Strategies**

In response to the systematic disparities in school experiences for LGBTQ students, schools and districts throughout the country have identified promising solutions. Examples of strategies implemented by school districts nationwide include anti-bullying policies, LGBTQ student groups, inclusive curriculum, and professional development. Each of these strategies are described below and, when possible, evidence of effectiveness or impact is provided.

#### Policy Context for LGBTQ Students

At times it can be unclear how government policies affect the way schools interact with LGBTQ students, especially when they are not consistent at the state and federal levels. In Iowa, the legislature passed the Safe Schools Law in 2007 which protects all Iowan students from bullying and harassment based on various identities, including sexual orientation and gender identity. In May 2016, the Obama administration Department of Education and Department of Justice released a "Dear Colleague" letter providing guidelines on how to comply with Title IX regulations in regard to LGBTQ and, in



particular, trans students.  $^{43}$  These guidelines were rescinded in February 2017 after the change in administration, but the Title IX law has not changed. That is, it is still possible for LGBTQ students anywhere in the country to challenge the legality of a school's practices that "exclude, separate, deny benefits to, or otherwise treat differently on the basis of sex."  $^{43}$ 

## Anti-bullying Policies

Nationwide climate studies have found that school- and district-level anti-bullying policies that include reference to sexual orientation and gender identity are associated with fewer incidents of bullying for LGBTQ students. <sup>44</sup> LGBTQ students attending schools with these inclusive policies report less victimization, feel safer at school, feel more like they belong, and are more likely to talk to a staff member when dealing with problems at school. However, when schools have anti-bullying policies that don't mention sexual orientation or gender identity, outcomes for LGBTQ student experiences are similar to schools with no anti-bullying policies at all. <sup>45</sup>

Despite these findings, researchers do not claim that inclusive anti-bullying policies cause these outcomes. 46, 47 Contextual factors may affect the existence of such policies, which influence the positive outcomes listed above. Although a causal relationship has not been shown to exist, this does not diminish the value of maintaining and publicizing LGBTQ-inclusive anti-bullying policies.

#### LGBTQ Student Groups

It is increasingly common for schools to become home to student-led LGBTQ groups, often categorized as "Gay Straight Alliances" or GSAs. 48 These groups are student-led and school-based,



serve LGBTQ students, and have varying purposes from socialization to change-making. Although GSA is a common name for this type of group, there exist many versions of this concept throughout the country, generally without any form of central leadership. All junior high and high schools in the Iowa City Community School District are currently home to an LGBTQ student group of some sort. This is encouraging, as an array of research has documented the positive effects these groups have on LGBTQ students.

LGBTQ students who attend a school that has a GSA-type group have been shown to experience less homophobic and transphobic hate speech, less harassment and victimization, and more feelings of physical and emotional safety at school. 48, 49, 50, 51, 52 Such students also exhibit lower rates of depression and suicidality, fewer suicide attempts, fewer substance abuse issues, and better overall psychological well-being 53, 54, 55, 56 Academic attendance is higher for these students, as well as feelings of accountability and likelihood of attending college. 56, 57, 58, 59 Finally, LGBTQ students whose schools have GSAs are more likely to have positive relationships with teachers, experience more positive school climate, and have a greater sense of belonging to and connectedness with their school. 60, 61, 62, 63

In addition to these outcomes, the benefits of a GSA extends beyond LGBTQ students in K-12. Researchers have found that the presence of a GSA decreases overall victimization experiences for non-LGBTQ students. <sup>64</sup> The benefits of psychological well-being and educational attainment also extend years past graduation from high school. <sup>65</sup> It is also important to note that these benefits have been shown to affect LGBTQ students regardless of whether or to what extent they participated in the GSA — merely the presence of the group within the school is enough to make a difference, and the GSA's effects on individual members are significantly less than the effects on overall school climate. <sup>65,66</sup>

#### Inclusive Curriculum

An inclusive curriculum meets the varied needs of a diverse student population, where students come from differing social and cultural backgrounds. Inclusive curricula are student-centered and inclusive of the voices and experiences of each student. Making a curriculum more inclusive often involves changing or adding content to lessons and changing the way content is displayed. The Safe School Coalition (SSC) provides many examples of these practices. Contributions made to society by LGBTQ and other non-majority people are often omitted completely in curriculum. When these



contributors are mentioned their minority status is generally either omitted altogether or broadcasted as the most relevant aspect of the person's 'claim to fame,' instead of their actual accomplishments. Although potentially challenging at first, it is possible to mention a person and their identity without tokenizing it. When minority identities are omitted entirely, minority children miss out on having a role model that looks like them. When minority figures are tokenized, it conveys a message that it is abnormal for people of said identity to be successful. These messages affect both non-majority and majority students in similar ways.

When minority identities are omitted entirely, minority children miss out on having a role model that looks like them. When minority figures are tokenized, it conveys a message that it is abnormal for people of said identity to be successful.

Never mentioning minority identities or tokenizing them portrays to all students that these people and their identities and experiences are lesser. For the minority students, this experience causes them to feel less included, which, as previously mentioned, hinders their academic motivations,<sup>68</sup> achievements,<sup>69</sup> and mental health.<sup>70</sup> Simultaneously, majority students can also grow to believe that non-majority people and their

experiences are lesser, which directly affects their treatment of their minority peers. The GLSEN 2015 National Climate Survey shows this effect being reduced through an inclusive curriculum. LGBTQ students in schools with an inclusive curriculum hear homophobic and transphobic comments between 16 and 23 percent less than students in schools without inclusive curricula. Further, LGBTQ students in schools with an inclusive curriculum also report feelings of safety between 13 and 22 percent higher than those under non-inclusive curricula. Thus, an inclusive curriculum is a beneficial method to improve school climate by targeting both LGBTQ and non-LGBTQ students' perceptions of the LGBTQ community.

Educational policy research recommends planning inclusive classrooms incrementally.<sup>72</sup> The planning process could include evaluating major lesson topics, activities, and other major aspects of

class structure and discussion. The Cornell University's Center for Teaching Excellence (CTE) offers two major reflective questions to guide creation of inclusive curricula:

- 1) What are your own cultural influences and personal ways of teaching and learning and how might these influence your choices in course design?
- 2) What are your students' cultural influences and personal ways of learning and how might these influence motivation and course expectations?<sup>73</sup>

Further, Michigan State University recommends including the work of scholars from a diverse set of backgrounds, purposefully attending to who is represented in presentations and how, and maximizing the amount of different student voices in each lesson.<sup>74</sup> It may be helpful for educators to create goals for students related to diversity and respect, which can redefine course goals and standardize expectations.

The CTE recommends setting standard ground rules in the classroom at the beginning of the year, so conversations about stereotypes and other diversity subjects remain civil and productive.<sup>75</sup> The CTE also suggests setting ground rules as an entire class, while holding the power to veto and set your own rules. This method can be seen as initial progress made on inclusivity, as it allows each student to have a heard voice and suggest rules that they believe will make them more comfortable and able to learn. When these rules are enforced, students may be more likely to respect them because they helped create them. A further step to maintain rules could be posting them for the class to see, and even having students sign their name on it as a promise to follow class rules.

Without careful selection, materials and activities can be exclusive by default. For example, a book about families and what they can look like may not include samesex and interracial parents. Or, an activity may exclude certain students if it builds on assumptions that all students have a traditional family. Fortunately, there are many options to replace books and activities like this in classrooms, as well as resources on how to incorporate inclusivity into lessons (see online appendix).



Finally, to truly make a curriculum entirely inclusive, it must also be inclusive

in terms of accessibility. Thus, every educator should consider following the basic principles of the Universal Design for Learning (UDL), providing multiple means for representation, expression, and engagement (*see online appendix*).<sup>76</sup>

#### Professional Development

Due to previously-mentioned high levels of harassment and bullying towards LGBTQ students within school walls, as well as a lack of perceived support from teachers, it is important for teachers to be familiar with the specific needs of students in protected classes. Professional development related to LGBTQ students can help educators understand gender and sexual orientation vocabulary, as well as strategies to de-escalate LGBTQ-related bullying (see online appendix).<sup>77, 78, 79</sup> Further, less formal professional development options can involve educational booklets on gender and sexual orientation, including relevant vocabulary and common myths regarding the LGBTQ community.<sup>80</sup>

While many programs related to LGBTQ students have been implemented in school districts, these programs have not yet been evaluated by credible, peer-reviewed studies. However, the effectiveness of professional development for educators has been studied for years, showing positive results from many programs. The basis of professional development is to provide teachers with enough knowledge, strategies, and skills to handle specific situations that can arise in schools, such as bullying and classroom management. Specifically for LGBTQ students, professional development should involve education on LGBTQ identity, mental health in the LGBTQ community, and disparities and disadvantages faced by LGBTQ youth. This basis of knowledge would build efficacy for school staff to identify and de-escalate identity based bullying, and enhance relationships with LGBTQ students. Thus, professional development can be very important for addressing LGBTQ identity based bullying.

## Recommendations

#### Inclusive Curriculum

While schools in the ICCSD are currently taking initiative to include more LGBTQ-related books in their libraries and structure a more inclusive curriculum, the LGBTQ student survey data shows that feelings of inclusivity remain low amongst LGBTQ students. Adding LGBTQ-inclusive materials to existing curriculum and replacing curriculum when necessary could enhance perceptions of inclusivity for LGBTQ students.

Recommendation: ICCSD develops inclusive curriculum for all students in the District, by gradually integrating LGBTQ-inclusive material into existing curriculum and updating curriculum as needed.

#### Professional Development

While the ICCSD already commits itself to anti-bullying policies and professional development, survey results show that LGBTQ students in the District report high levels of harassment compared to their non-LGBTQ peers. Thus, it is important to stress the significance of knowledge specifically related to LGBTQ identities. At the elementary level, the District uses the Steps to Respect Bullying Prevention Program. Further, some of the secondary level schools use the Mentors in Violence Prevention training program. However, both of these programs have limited focus on the treatment of LGBTO



students. The ICCSD could consider a separate training that focuses on LGBTQ identity, mental health in the LGBTQ community, and disparities and disadvantages faced by LGBTQ youth. Teachers can combine this knowledge with experience and trainings related to bullying and harassment to better support LGBTQ students.

Further, it is important that counselors and nurses are trained on information regarding LGBTQ students. LGBTQ students can often face significant mental health problems due to harassment and exclusion, as well as a lack of acceptance from family or friends. Thus, LGBTQ-related training is necessary for a counselor to be as effective as possible for LGBTQ students. Similarly, it is appropriate to train nurses on health related to trans students, so they can effectively communicate and care for transgender youth.

Recommendation: ICCSD provides professional development opportunities for all ICCSD educators and student support staff on topics of LGBTQ identity, experiences, and inclusion.

#### LGBTQ Student Groups

All junior high and high schools in the Iowa City Community School District have an established LGBTQ student group. While some schools report low and inconsistent membership, the mere existence of the group can impact students and perceptions. Schools could consult current group members to strategize enhancing membership, activities, and visibility of current LGBTQ student groups.

Recommendation: ICCSD continues to support LGBTQ student groups, and fortify efforts to increase visibility.

#### Visibility

Research shows that the visibility of LGBTQ anti-bullying policies, programs, and groups affects how effective they are in reducing harassment towards LGBTQ students. A Visibility serves dual purposes by establishing a welcoming environment for LGBTQ students and demonstrating the school's commitment to equity for non-LGBTQ students. Thus, visibility of LGBTQ culture in general is important to inclusive school climate.

Inclusive curricula reinforce visibility of LGBTQ and other diverse people. Examples of inclusive curricula as a tool for increasing LGBTQ visibility include posters of LGBTQ historic figures displayed in the classroom, as well as LGBTQ-diverse families and couples portrayed in slides, examples, and word problems in math courses.

Similarly, the visibility and consistent enforcement of explicit rules against LGBTQ-related harassment and bullying shows the commitment of the school to protect LGBTQ students. This message of commitment displays to non-LGBTQ students that LGBTQ-related bullying is not acceptable.

Recommendation: ICCSD improves the visibility of its sexual orientation and gender identity-inclusive anti-bullying policy, its LGBTQ student groups, and its efforts to be inclusive and affirming of LGBTQ students.

#### Consistent and Accurate Tracking of School Climate

In order to further the understanding of LGBTQ student experiences in the ICCSD, it is important to continue including the expanded gender identity and sexual orientation demographic questions in the annual student experiences of school climate survey.

It is important that the ICCSD sustains its efforts to support LGBTQ students with long-term planning. Along with seeking inclusive curriculum, strengthening LGBTQ student groups, and implementing research-based strategies to improve the climate of LGBTQ students, the District can emphasize equity goals by integrating LGBTQ affirming practices into the current processes. The District can examine current practices and inform curriculum development with school specific climate data. By incorporating equitable practices into routines, the ICCSD can promote accountability and maintain an organizational culture of inclusivity.

## References

#### (Endnotes)

- Bruch, Sarah K, Tessa Heeren, Qianyi Shi, Rachel Maller, Meredith McCaffrey, Nicole Nucaro, and Irvin Rodriguez. 2017. "Student Experiences Of School Climate In The Iowa City Community School District 2017". Iowa City, IA: University of Iowa Public Policy Center.
- 2) Bruch, Sarah K, Harper Haynes, Tessa Heeren, Sana Naive, and Ha Young Jeong. 2016. "Assessing Student Experiences Of School In The Iowa City Community School District". Iowa City, IA: University of Iowa Public Policy Center.
- 3) Bruch, Sarah K, Harper Haynes, and Alex Hylka. 2016. "Focus Area Policy Brief: Disciplinary Environment". Iowa City, IA: University of Iowa Public Policy Center.
- 4) Bruch, Sarah K, Harper Haynes, and Alex Hylka. 2016. "Focus Area Policy Brief: Inclusive School Environment". Iowa City, IA: University of Iowa Public Policy Center.
- 5) Bruch, Sarah K, Harper Haynes, and Alex Hylka. 2016. "Focus Area Policy Brief: Teacher & Mentor Relationships". Iowa City, IA: University of Iowa Public Policy Center.
- 6) Bruch, Sarah K, Tessa Heeren, Rhea Burns, and Irvin Rodriguez. 2017. "Iowa City Community School District Multi-Stakeholder School Climate Task Force". Iowa City, IA: University of Iowa Public Policy Center.
- 7) "School Connectedness." Centers for Disease Control and Prevention. Centers for Disease Control and Prevention, 01 Sept. 2015. Web. 11 July 2017.
- 8) Frenzel, A. C., Pekrun, R., & Goetz, T. (2007). Perceived learning environments and students' emotional experiences. Learning and Instruction, 17, 478 493.
- 9) Hattie, J. (2009). Visible learning. New York, NY: Routledge.
- 10) Waters, S. K., Cross, D. S., & Runions, K. (2009). Social and ecological structures supporting adolescent connectedness to school: A theoretical model. Journal of School Health, 79(11), 516-524.
- 11) Kosciw, Joseph G., Emily A. Greytak, Noreen M. Giga, Christian Villenas, and David J. Danischewski. The 2015 National School Climate Survey. Publication. N.p.: Gay, Lesbian, and Straight Education Network, 2015. Print.
- 12) "Lesbian, Gay, Bisexual, and Transgender Health." Centers for Disease Control and Prevention. Centers for Disease Control and Prevention, 21 June 2017. Web. 11 July 2017.
- 13) Wang, MT. & Degol, J. Educ Psychol Rev (2016) 28: 315. doi:10.1007/s10648-015-9319-1
- 14) Birkett, M., Espelage, D.L. and Koenig, B. (2009) LGB and Questioning Students in Schools: The Moderating Effects of Homophobic Bullying and School Climate on Negative Outcomes. Journal of Youth and Adolescence, 39, 989-1000. http://dx.doi.org/10.1007/s10964-008-9389-1
- 15) CDC. (2016). Sexual Identity, Sex of Sexual Contacts, and Health-Risk Behaviors Among Students in Grades 9-12: Youth Risk Behavior Surveillance. Atlanta, GA: U.S. Department of Health and Human Services.
- 16) IMPACT. (2010). Mental health disorders, psychological distress, and suicidality in a diverse sample of lesbian, gay, bisexual, and transgender youths. American Journal of Public Health. 100(12), 2426-32.
- 17) Thapa, Amrit, Jonathan Cohen, Shawn Guffey, and Ann Higgins-D'Alessandro. "A Review of School Climate Research." Review of Educational Research, Vol. 83, No. 3, 2013, pp. 357-385.
- 18) Movement Advancement Project and GLSEN. "Separation and Stigma: Transgender Youth & School Facilities." April 2017.
- 19) Joseph G. Kosciw, Neal A. Palmer, Ryan M. Kull & Emily A. Greytak (2013) The Effect of Negative School Climate on Academic Outcomes for LGBT Youth and the Role of In-School Supports, Journal of School Violence, 12:1, 45-63.
- 20) Kosciw, Joseph G., Emily A. Greytak, Noreen M. Giga, Christian Villenas, and David J. Danischewski. The 2015 National School Climate Survey. Publication. N.p.: Gay, Lesbian, and Straight Education Network, 2015. Print.

- 21) Russell, S. T., McGuire, J. K., Laub, C., & Manke, E. (2006). LGBT Student Safety: Steps Schools Can Take. (California Safe Schools Coalition Research Brief No. 3). San Francisco, CA: California Safe Schools Coalition.
- 22) California Safe Schools Coalition and 4-H Center for Youth Development, University of California, Davis. Consequences of Harassment Based on Actual or Perceived Sexual Orientation and Gender Non-Conformity and Steps for Making Schools Safer. 2004.
- 23) McGuire, J.K., Anderson, C.R., Toomey, R.B. et al. J Youth Adolescence (2010) 39: 1175.
- 24) Kosciw, Joseph G., Emily A. Greytak, Noreen M. Giga, Christian Villenas, and David J. Danischewski. The 2015 National School Climate Survey. Publication. N.p.: Gay, Lesbian, and Straight Education Network, 2015. Print.
- 25) Arredondo, Mariella, Chrystal Gray, Stephen Russell, Russell Skiba, and Shannon Snapp. 2016. "Documenting Disparities for LGBT Students: Expanding the Collection and Reporting of Data on Sexual Orientation and Gender Identity."
- 26) Joseph G. Kosciw , Neal A. Palmer , Ryan M. Kull & Emily A. Greytak (2013) The Effect of Negative School Climate on Academic Outcomes for LGBT Youth and the Role of In-School Supports, Journal of School Violence, 12:1, 45-63.
- 27) McGuire, J.K., Anderson, C.R., Toomey, R.B. et al. J Youth Adolescence (2010) 39: 1175.
- 28) Russell, S. T., McGuire, J. K., Laub, C., & Manke, E. (2006). LGBT Student Safety: Steps Schools Can Take. (California Safe Schools Coalition Research Brief No. 3). San Francisco, CA: California Safe Schools Coalition.
- 29) California Safe Schools Coalition and 4-H Center for Youth Development, University of California, Davis. Consequences of Harassment Based on Actual or Perceived Sexual Orientation and Gender Non-Conformity and Steps for Making Schools Safer. 2004.
- 30) Russell, S. T., Sinclair, K. O., Poteat, V. P., & Koenig, B. W. (in press). Adolescent health and harassment based on discriminatory bias. American Journal of Public Health.
- 31) Palmer, Neal A., and Emily A. Gretyak. 2017. "LGBTQ Student Victimization and Its Relationship to School Discipline and Justice System Involvement." Criminal Justice Review, pp. 1-25.
- 32) Poteat, Paul V., Jillian R. Scheer, and Eddie S. K. Chong. 2016. "Sexual Orientation-Based Disparities in School and Juvenile Justice Discipline: A Multiple Group Comparison of Contributing Factors." Journal of Educational Psychology, Vol. 108, No. 2, pp. 229-241.
- 33) Arredondo, Mariella, Chrystal Gray, Stephen Russell, Russell Skiba, and Shannon Snapp. 2016. "Documenting Disparities for LGBT Students: Expanding the Collection and Reporting of Data on Sexual Orientation and Gender Identity."
- 34) Movement Advancement Project and GLSEN. "Separation and Stigma: Transgender Youth & School Facilities." April 2017.
- 35) Espelage, Dorothy L., Steven R. Aragon, and Michelle Birkett. 2008. "Homophobic Teasing, Psychological Outcomes, and Sexual Orientation Among High School Students: What Influence Do Parents and Schools Have?" School Psychology Review, Vol. 37, No. 2, pp. 202-216.
- 36) Thapa, Amrit, Jonathan Cohen, Shawn Guffey, and Ann Higgins-D'Alessandro. "A Review of School Climate Research." Review of Educational Research, Vol. 83, No. 3, 2013, pp. 357-385.
- 37) McGuire, J.K., Anderson, C.R., Toomey, R.B. et al. J Youth Adolescence (2010) 39: 1175.
- 38) Joseph G. Kosciw , Neal A. Palmer , Ryan M. Kull & Emily A. Greytak (2013) The Effect of Negative School Climate on Academic Outcomes for LGBT Youth and the Role of In-School Supports, Journal of School Violence, 12:1, 45-63.
- 39) Savin-Williams, R.C. & Diamond, L.M. Sexual Identity Trajectories Among Sexual-Minority Youths: Gender Comparisons (2000) 29: 607. doi:10.1023/A:1002058505138
- 40) Mallon, G. P., & DeCrescenzo, T. (2006). Transgender Children and Youth: A Child Welfare Practice Perspective. Child Welfare, 85(2), 215.
- 41) Kristina R. Olson, Lily Durwood, Madeleine DeMeules, Katie A. McLaughlin. Pediatrics Feb 2016, peds.2015-3223; DOI: 10.1542/peds.2015-3223

- 42) Ryan, Mackenzie. 2015. "Iowa leads nation in LGBT student protection." The Des Moines Register. Web.
- 43) Lhamon, Catherine E., and Vanita Gupta. 2016. "Dear Colleague Letter: Transgender Students." U.S. Department of Justice Civil Rights Division, U.S. Department of Education Office for Civil Rights.
- 44) Kosciw, Joseph G., Emily A. Greytak, Noreen M. Giga, Christian Villenas, and David J. Danischewski. The 2015 National School Climate Survey. Publication. N.p.: Gay, Lesbian, and Straight Education Network, 2015. Print.
- 45) Langmuir, Martha. 2013. "Improving School Climate for LGBT Youth: How You Can Make Change Now!" QED: A Journal in GLBTQ Worldmaking, Vol. 1, pp.37-41.
- 46) Joseph G. Kosciw , Neal A. Palmer , Ryan M. Kull & Emily A. Greytak (2013) The Effect of Negative School Climate on Academic Outcomes for LGBT Youth and the Role of In-School Supports, Journal of School Violence, 12:1, 45-63.
- 47) McGuire, J.K., Anderson, C.R., Toomey, R.B. et al. J Youth Adolescence (2010) 39: 1175.
- 48) Kosciw, Joseph G., Emily A. Greytak, Noreen M. Giga, Christian Villenas, and David J. Danischewski. The 2015 National School Climate Survey. Publication. N.p.: Gay, Lesbian, and Straight Education Network, 2015. Print.
- 49) California Safe Schools Coalition and 4-H Center for Youth Development, University of California, Davis. Consequences of Harassment Based on Actual or Perceived Sexual Orientation and Gender Non-Conformity and Steps for Making Schools Safer. 2004.
- 50) Marx, Robert A., and Heather Hensman Kettrey. 2016. "Gay-Straight Alliance are Associated with Lower Levels of School-Based Victimization of LGBTQ+ Youth: A Systematic Review and Meta-analysis." J Youth Adolescence.
- 51) Saewyc, Elizabeth M. et al. "School-Based Strategies to Reduce Suicidal Ideation, Suicide Attempts, and Discrimination among Sexual Minority and Heterosexual Adolescents in Western Canada." International journal of child, youth & family studies: IJCYFS 5.1 (2014): 89–112. Print.
- 52) Langmuir, Martha. 2013. "Improving School Climate for LGBT Youth: How You Can Make Change Now!" QED: A Journal in GLBTQ Worldmaking, Vol. 1, pp.37-41.
- 53) Toomey, Russell B., Caitlin Ryan, Rafael M. Diaz, and Stephen T. Russell. 2011. "High School Gay-Straight Alliances (GSAs) and Young Adult Well-Being: An Examination of GSA Presence, Participation, and Perceived Effectiveness." Applied Developmental Science, Vol. 15, No. 4, pp. 175-185.
- 54) Saewyc, Elizabeth M. et al. "School-Based Strategies to Reduce Suicidal Ideation, Suicide Attempts, and Discrimination among Sexual Minority and Heterosexual Adolescents in Western Canada." International journal of child, youth & family studies: IJCYFS 5.1 (2014): 89–112. Print.
- 55) Goodenow, Carol, Laura Szalacha, and Kim Westheimer. 2006. "School Support Groups, Other School Factors, and the Safety of Sexual Minority Adolescents." Psychology in the Schools, Vol. 43(5).
- 56) Poteat, Paul V., Katerina O. Sinclair, Craig D. DiGiovanni, Brian W. Koenig, and Stephen T. Russell. 2012. "Gay-Straight Alliances Are Associated with Student Health: A Multischool Comparison of LGBTQ and Heterosexual Youth." Journal of Research on Adolescence, pp. 1-12.
- 57) Adam McCormick, Kathryn Schmidt, Emily Clifton; Gay–Straight Alliances: Understanding Their Impact on the Academic and Social Experiences of Lesbian, Gay, Bisexual, Transgender, and Questioning High School Students. Child Sch 2015; 37 (2): 71-77.
- 58) Lee, C. "The Impact of Belonging to a High School Gay/Straight Alliance." The High School Journal, vol. 85 no. 3, 2002, pp. 13-26. Project MUSE.
- 59) Toomey, Russell B., Caitlin Ryan, Rafael M. Diaz, and Stephen T. Russell. 2011. "High School Gay-Straight Alliances (GSAs) and Young Adult Well-Being: An Examination of GSA Presence, Participation, and Perceived Effectiveness." Applied Developmental Science, Vol. 15, No. 4, pp. 175-185.

- 60) Kosciw, Joseph G., Emily A. Greytak, Noreen M. Giga, Christian Villenas, and David J. Danischewski. The 2015 National School Climate Survey. Publication. N.p.: Gay, Lesbian, and Straight Education Network, 2015. Print.
- 61) Langmuir, Martha. 2013. "Improving School Climate for LGBT Youth: How You Can Make Change Now!" QED: A Journal in GLBTQ Worldmaking, Vol. 1, pp.37-41.
- 62) Adam McCormick, Kathryn Schmidt, Emily Clifton; Gay–Straight Alliances: Understanding Their Impact on the Academic and Social Experiences of Lesbian, Gay, Bisexual, Transgender, and Questioning High School Students. Child Sch 2015; 37 (2): 71-77.
- 63) California Safe Schools Coalition and 4-H Center for Youth Development, University of California, Davis. Consequences of Harassment Based on Actual or Perceived Sexual Orientation and Gender Non-Conformity and Steps for Making Schools Safer. 2004
- 64) Poteat, Paul V., Katerina O. Sinclair, Craig D. DiGiovanni, Brian W. Koenig, and Stephen T. Russell. 2012. "Gay-Straight Alliances Are Associated with Student Health: A Multischool Comparison of LGBTQ and Heterosexual Youth." Journal of Research on Adolescence, pp. 1-12.
- 65) Toomey, Russell B., Caitlin Ryan, Rafael M. Diaz, and Stephen T. Russell. 2011. "High School Gay-Straight Alliances (GSAs) and Young Adult Well-Being: An Examination of GSA Presence, Participation, and Perceived Effectiveness." Applied Developmental Science, Vol. 15, No. 4, pp. 175-185.
- 66) Walls, N. Eugene, Sarah B. Kane, and Hope Wesneski. 2010. "Gay-Straight Alliances and School Experiences of Sexual Minority Youth." Youth & Society, Vol. 41, No. 3, pp. 307-332.
- 67) Guidelines for Identifying Bias in Curriculum and Materials. Publication. N.p.: Safe School Coalition, 2003. Print.
- 68) Frenzel, A. C., Pekrun, R., & Goetz, T. (2007). Perceived learning environments and students' emotional experiences. Learning and Instruction, 17, 478 493.
- 69) Hattie, J. (2009). Visible learning. New York, NY: Routledge.
- 70) Waters, S. K., Cross, D. S., & Runions, K. (2009). Social and ecological structures supporting adolescent connectedness to school: A theoretical model. Journal of School Health, 79(11), 516-524.
- 71) Kosciw, Joseph G., Emily A. Greytak, Noreen M. Giga, Christian Villenas, and David J. Danischewski. The 2015 National School Climate Survey. Publication. N.p.: Gay, Lesbian, and Straight Education Network, 2015. Print.
- 72) Noonoo, Stephen. "6 Ways to Engage Every Learner Using UDL." THE Journal. THE Journal, 03 Dec. 2014. Web. 11 July 2017.
- 73) "Incorporating Diversity." Cornell University CTE. Cornell University, n.d. Web. 11 July 2017.
- 74) McDaniels, Melissa. "Cultivating Inclusive Classrooms." Inside Teaching MSU. Michigan State University, 17 Jan. 2017. Web. 11 July 2017.
- 75) "Establishing Ground Rules." Cornell University CTE. Cornell University, n.d. Web. 11 July 2017.
- 76) UDL Guidelines Educator Checklist Version 2. N.p.: Center for Applied Special Technology, 2011. Print.
- 77) "Professional Development Workshops." Professional Development. Gay, Lesbian, and Straight Education Network, n.d. Web. 11 July 2017.
- 78) "Professional Development Modules." Welcoming Schools. Human Rights Campaign, n.d. Web. 11 July 2017.
- 79) "LGBTQ Students: Creating a Supportive School Environment." Professional Development Courses for Educators. The Heritage Institute, n.d. Web. 11 July 2017.
- 80) Maheu, Barb, Alexis Hillyard, and Mason Jenkins. Safe and Caring Schools for Transgender Students. Publication. N.p.: Society for Safe and Caring Schools & Communities, 2012. Print.
- 81) Ross, John, and Catherine Bruce. "Professional Development Effects on Teacher Efficacy: Results of Randomized Field Trial." The Journal of Educational Research 101.1 (2007): 50-60.

Web.

- 82) Supovitz, Jonathan A., and Herbert M. Turner. "The Effects of Professional Development on Science Teaching Practices and Classroom Culture." Journal of Research in Science Teaching 37.9 (2000): 963-80. Web.
- 83) Porter, Andrew C., Michael S. Garet, Laura Desimone, Kwang Suk Yoon, and Beatrice F. Birman. Oes Professional Development Change Teaching Practice? Results from a Three-Year Study. Rep. N.p.: ERIC, 2000. ERIC Document Reproduction Service No. ED455227. Print.
- 84) Horn, Stacey S., Pamela Konkol, Kathleen McInerney, Erica R. Meiners, Connie North, Isabel Nunez, Therese Quinn, and Shannon Sullivan. "Visibility Matters: Policy Work as Activism in Teacher Education." Academia. Issues in Teacher Education, 2010. Web. 13 July 2017.